

Faculty Of Arts

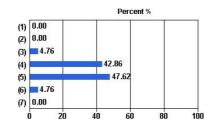
Number of Students Enrolled: 30 Overall response: 63.33%

Administered: Semester 1, 2013 - WEB Number of questionnaires completed: 19

University Wide Items

1. The unit enabled me to achieve its learning objectives

Response Scale	Responses	Percent
(1) Strongly disagree	0	0.00%
(2) Disagree	0	0.00%
(3) Neutral	1	4.76%
(4) Agree	9	42.86%
(5) Strongly agree	10	47.62%
(6) Not applicable	1	4.76%
(7) Don't know	0	0.00%
Total (N)	21	100.00%

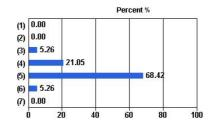




Median: 4.50 Mean: 4.45

2. I found the unit to be intellectually stimulating

Response Scale	Responses	Percent
(1) Strongly disagree	0	0.00%
(2) Disagree	0	0.00%
(3) Neutral	1	5.26%
(4) Agree	4	21.05%
(5) Strongly agree	13	68.42%
(6) Not applicable	1	5.26%
(7) Don't know	0	0.00%
Total (N)	19	100.00%



Clayton 4.81

Median: 4.81 Mean: 4.67

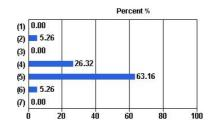
Page 1 of 4 Printed on: Fri Dec 20 11:01:21 EST 2013

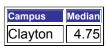


Administered: Semester 1, 2013 - WEB

3. The learning resources in this unit supported my studies

Response Scale	Responses	Percent
(1) Strongly disagree	0	0.00%
(2) Disagree	1	5.26%
(3) Neutral	0	0.00%
(4) Agree	5	26.32%
(5) Strongly agree	12	63.16%
(6) Not applicable	1	5.26%
(7) Don't know	0	0.00%
Total (N)	19	100.00%

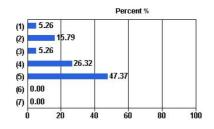


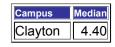


Median: 4.75 Mean: 4.56

4. The feedback I received in this unit was useful

Response Scale	Responses	Percent
(1) Strongly disagree	1	5.26%
(2) Disagree	3	15.79%
(3) Neutral	1	5.26%
(4) Agree	5	26.32%
(5) Strongly agree	9	47.37%
(6) Not applicable	0	0.00%
(7) Don't know	0	0.00%
Total (N)	19	100.00%

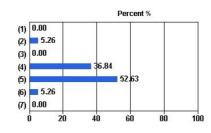




Median: 4.40 Mean: 3.95

5. Overall I was satisfied with the quality of this unit

Response Scale	Responses	Percent
(1) Strongly disagree	0	0.00%
(2) Disagree	1	5.26%
(3) Neutral	0	0.00%
(4) Agree	7	36.84%
(5) Strongly agree	10	52.63%
(6) Not applicable	1	5.26%
(7) Don't know	0	0.00%
Total (N)	19	100.00%



Clayton 4.60

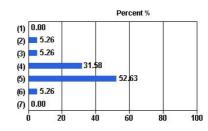
Median: 4.60 Mean: 4.44

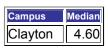


Administered: Semester 1, 2013 - WEB

6. The organisation and progression of the topics in this unit made sense to me

Response Scale	Responses	Percent
(1) Strongly disagree	0	0.00%
(2) Disagree	1	5.26%
(3) Neutral	1	5.26%
(4) Agree	6	31.58%
(5) Strongly agree	10	52.63%
(6) Not applicable	1	5.26%
(7) Don't know	0	0.00%
Total (N)	19	100.00%

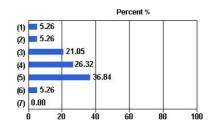


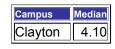


Median: 4.60 Mean: 4.39

7. I found the instructions and criteria for assessment tasks were clear

Response Scale	Responses	Percent
(1) Strongly disagree	1	5.26%
(2) Disagree	1	5.26%
(3) Neutral	4	21.05%
(4) Agree	5	26.32%
(5) Strongly agree	7	36.84%
(6) Not applicable	1	5.26%
(7) Don't know	0	0.00%
Total (N)	19	100.00%

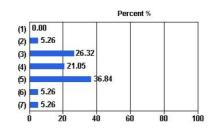




Median: 4.10 Mean: 3.89

8. I had sufficient access to teaching staff out of class

Response Scale	Responses	Percent
(1) Strongly disagree	0	0.00%
(2) Disagree	1	5.26%
(3) Neutral	5	26.32%
(4) Agree	4	21.05%
(5) Strongly agree	7	36.84%
(6) Not applicable	1	5.26%
(7) Don't know	1	5.26%
Total (N)	19	100.00%



Campus Median
Clayton 4.13

Median: 4.13 Mean: 4.00

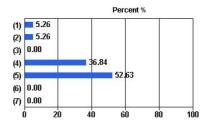


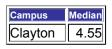
Administered: Semester 1, 2013 - WEB

Faculty Wide Items

9. I would recommend this unit to other students

Response Scale	Responses	Percent
(1) Strongly disagree	1	5.26%
(2) Disagree	1	5.26%
(3) Neutral	0	0.00%
(4) Agree	7	36.84%
(5) Strongly agree	10	52.63%
(6) Not applicable	0	0.00%
(7) Don't know	0	0.00%
Total (N)	19	100.00%

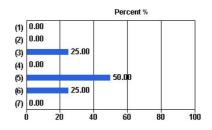




Median: 4.55 Mean: 4.26

10. For off campus students only: The unit was organised in ways that helped off-campus students overcome the difficulties that arise from not being able to attend on-campus classes.

Response Scale	Responses	Percent
(1) Strongly disagree	0	0.00%
(2) Disagree	0	0.00%
(3) Neutral	1	25.00%
(4) Agree	0	0.00%
(5) Strongly agree	2	50.00%
(6) Not applicable	1	25.00%
(7) Don't know	0	0.00%
Total (N)	4	100.00%



Clayton 4.75

Median: 4.75 Mean: 4.33

Page 4 of 4 Printed on: Fri Dec 20 11:01:21 EST 2013